

E-ISSN: 2320-7078 P-ISSN: 2349-6800 JEZS 2018; 6(3): 1337-1347 © 2018 JEZS Received: 01-03-2018 Accepted: 02-04-2018

Eman H Ismail Biological and Geological Sciences Dept., Fac. of Education, Ain Shams Univ., Egypt Journal of Entomology and Zoology Studies

Available online at www.entomoljournal.com



# Toxicity, repellency and latent effects of some medicinal oils against *Tribolium confusum* and *T. castaneum* (Coleoptera: Tenebrionidae)

# Eman H Ismail

#### Abstract

The present investigation was conducted to determine the toxicity, repellency and latent effects of seven medicinal plant oils against the confused flour beetle, Tribolium confusum and the red flour beetle, T. castaneum (Coleoptera: Tenebrionidae). The tested oils were camphor (Eucalyptus globulus), guava (Psidium guajava), ginger (Zingiber officinale), turmeric (Curcuma longa), nigella (Nigella sativa), star anise (Illicium verum) and thyme (Thymus vulgaris). Results revealed that the most effective oils against T. confusum were turmeric, ginger, star anise, thyme and camphor which induced mortality percentages of 90.0, 70.3, 37.5, 36.4 and 35.0, respectively with the highest concentration (5ml oil/100g flour). Turmeric oil showed highly significant reduction in number of alive beetles after treatment at different concentrations and exposure times. In repellency tests, turmeric oil produced complete repellency (100%) in both multiple- and two-choice in food-preference bioassays. Moreover, it produced repellency class of V (96.67% repellency) in area-preference bioassay. Similarly, turmeric oil showed highly significant protection against the confused flour beetles' infestation up to six months (with mortality percentages ranging from 99.3% after 15 days to 96% after 180 days after oil application). But regarding T. castaneum, the most effective oils were ginger, turmeric, thyme, nigella and guava at mortality percentages of 75.8, 63.5, 34.7, 32.8 and 26.6, respectively with the highest concentration. Ginger oil was the most effective in reducing beetles' numbers in toxicity tests. Also, it showed highly significant repellent effects in both multiple- and two-choice tests and ranked Class V (94.17% repellency) in areapreference tests. The latent effect tests showed that ginger was the most effective oil in protecting flour from the red flour beetles' infestation. The mortality percentage was 77.7% after 15 days till 63.7% mortality after 180 days of oil application.

Keywords: Medicinal oils, Tribolium confusum, T. castaneum, toxicity, repellency, latent effect

#### 1. Introduction

The confused flour beetle, *Tribolium confusum* and the red flour beetle, *Tribolium castaneum* (Coleoptera: Tenebrionidae) are among the most widespread and destructive stored product pests throughout the world. They cause significant damages and weight loss of stored products, particularly in tropical and warm temperate regions <sup>[1]</sup>. Both confused and red flour beetles, known as "bran bugs", primarily attack stored grain products, such as flour and cereals <sup>[2]</sup>. Both adults and larvae feed on grains dust and broken kernels, but not the undamaged whole grain kernels. These beetles often hitchhike into the home in infested flour and can multiply into large populations <sup>[3]</sup>.

Confused flour beetle and red flour beetle are the most abundant and injurious insect pests of flour mills. They infest cereals, corn, cornmeal, crackers, flour, millet, oats, rice, wheat and wheat bran, dried fruits, legume seeds, beans, milk chocolate, cottonseed, peas, pasta, powdered milk, sunflower seeds, spices, dried pet food, dried flowers, herbarium and museum specimens, also, they feed on or damage the house or furniture <sup>[3]</sup>. These beetles have chewing mouthparts but do not bite or sting, but they may elicit an allergic response <sup>[4]</sup>.

The red flour beetle is reddish-brown in color and its antennae end in a three-segmented club <sup>[5]</sup>. Whereas the confused flour beetle is the same color, but its antennae end is gradually clublike, the "club" consisting of four segments. The confused flour beetle apparently received this name due to confusion over about its identity as it is so like the red flour beetle at first glance <sup>[2]</sup>. They are known as secondary pests that feed on broken kernels, seed embryos, and grain dusts <sup>[6]</sup>.

Correspondence Eman H Ismail Biological and Geological Sciences Dept., Fac. of Education, Ain Shams Univ., Egypt Chemicals and fumigants Such as methyl bromide or phosphine play a vital role in controlling this problem, but they have been known to cause serious toxicological and environmental problems. Such chemicals were banned in many countries because of its ozone-depleting properties <sup>[7]</sup>. Moreover, development of resistance is a serious threat to the future use of these materials, and consequently, there is an urgent need to develop affordable, safe and sound pest control agents and techniques <sup>[8]</sup>.

Researchers are now focused on finding alternative insecticides which will be effective, environmentally friendly, biodegradable, safer and cheaper than existing ones. Botanical materials have played an important role in traditional methods of stored product protection since time of immemorial, by mixing the stored grains with the botanical pesticides. Prakash and Rao <sup>[9]</sup> outlined 866 plant species which produced pesticide components and specified 256 biologically active ingredients. Nevertheless, the use of botanical pesticides is limited and not to a large scale. On the other hand, the use of plant-derived materials was reported by many authors. El-Sabaay<sup>[10]</sup> studied the effects of some vegetable oils against Sitophilus granaries and Rhyzopertha dominica. Tripathi et al. [11] evaluated the effect of Curcuma longa against three stored products insects. Demissie et al. [12] investigated the efficiency of some cooking oils against Sitophilus zeamais.

Botanicals have multitude of properties including: pesticidal activity, repellency, antifeedant, insect growth regulation, antifungal and antibacterial properties <sup>[13]</sup>. Moreover, they have no residues and safe for non-target organisms and human. Besides, there was no insect-resistant development and have no negative effect on seed germination <sup>[14]</sup>.

Plant oils, as an important natural resource of insecticides, are generally considered broad spectrum and safe for the environment because the array of compounds they contain quickly biodegrade in the soil <sup>[8]</sup>. Their lipophilic nature facilitates their interference with basic metabolic, biochemical, physiological and behavioral functions of insects <sup>[15]</sup>.

The goal of this work was to detect some medicinal botanicals as alternative to conventional insecticides in storage. Therefore, in the present study, the toxicity, repellency and latent effects of some medicinal plant oils were determined against the adult stages of two stored-products pests, T.

confusum and T. castaneum (Coleoptera: Tenebrionidae).

# 2. Materials and Methods

# 2.1 Insect culture

*T. confusum* and *T. castaneum* adults used in the experiment were collected from infested flour (in May 2015), identified, separated and reared on wheat flour plus 5% brewer's yeast. The insects were kept at  $27\pm1$  °C and  $65\pm5\%$  relative humidity (RH) in continuous darkness. All experiments were carried out under the same laboratory conditions in insect laboratory at the Department of Biological and Geological Sciences, Faculty of Education, Ain Shams University, Egypt. Adults used in all experiments were 7–14 days old of mixed sex. Sterilized flour was stored at –24 °C for at least 2 days. Before the experiments, flour was kept for a week in incubators set at  $27\pm1$  °C and  $55\pm5\%$  RH to achieve the moisture content related to environmental RH.



**Fig 1:** The red flour beetle, *T. castaneum*, has 3-segmented club antennae (a); whereas the confused flour beetle, *T. confusum*, has no apparent club on the antennae (gradual club antennae) (b).

# 2.2 Tested plant oils

The tested medicinal plant oils selected for the present study are listed in Table 1. It includes 7 plant oils belonging to 5 different families. Medicinal oils were purchased from local market of natural herbs. Plant species selected for the present investigation are: camphor, guava, ginger, turmeric, nigella, star anise and thyme. The principal criteria in selection of the tested medicinal oils was their toxicity to stored-product insects, besides, their preferable properties as food flavorings, spices, folk medicine and as ingredients for pharmaceutical preparations.

English name	Family name	Scientific name	Arabic name
Camphor	Mautococo	Eucalyptus globulus	Kafour
Guava	Myrtaceae	Psidium guajava	Guava
Ginger	Zingihanaaaa	Zingiber officinale	Zanjabeel
Turmeric	Zingiberaceae	Curcuma longa	kurkum
Nigella	Ranunculaceae	Nigella sativa	Habbet El-baraka
Star anise	Schisandraceae	Illicium verum	Yansoon negamy
Thyme	Lamiaceae	Thymus vulgaris	Zaatar

**Table 1:** General information of tested plant oils.

# 2.3 Insecticidal Bioassay

The effectiveness of tested medicinal oils was evaluated against *T. confusum* and *T. castaneum* adults. In line of traditional practices carried out by small-scale farmers, susceptibility tests were conducted using food contamination method. Bioassays were performed to estimate baseline levels of susceptibility of insects to each of the tested plant oils. Concentrations of 0.5, 1.0, 1.5, 2.0, 5.0 (ml oil/100g flour) of different tested oils were prepared with acetone as a solvent. Then, prepared concentrations were mixed thoroughly with sterilized wheat flour. Treated flour was left in the air for 30

min. to ensure the complete evaporation of the solvent. Controls were prepared without any treatment. Three replicates were performed for each treatment using 200-ml plastic cups. After that, 20 adults of each species were added into each replicate. The cups were covered with muslin cloth for sufficient ventilation, then placed in an incubator set at  $27\pm1$  °C,  $55\pm5\%$  RH and continuous darkness. The mortality was counted after 5, 10, 15 and 20 days after exposure. Insects were considered dead when no leg or antenna movements were observed after prodding with a fine brush.

# 2.4 Repellency Bioassay

The repellency effect of the tested oils was evaluated against adults of *T. confusum* and *T. castaneum*, at laboratory conditions. For evaluation of potential repellency of the tested medicinal oils, two kinds of repellency bioassays were applied.

# 2.4.1 Food-Preference Bioassay

# a) Multiple-Choice Test

Multiple- choice test was adopted from the method described by Abdel-Rahman et al. [16]. About 20 g- quantities of wheat flour was mixed thoroughly with 1 ml of tested oil dissolved in 1 ml acetone (Concentration of 5 ml oil/ 100 g flour). Twenty-gram flour without any additive was served as a control. Eight-quantities of the treatments (7 quantities treated with the 7 tested oils and one as a control) were arranged inside a circular plate. Flour sets were left for 30 min. in the lab temperature to ensure acetone evaporating. After that, 100 beetles of T. confusum were introduced into the center of the circular plate, confined by a brass ring. After 15 min. confinement, insects were released by raising the brass ring without interrupting their activity. The plate was covered tightly by stretching cling film and make some holes in it by fine needle. The plate was incubated for 48h. Each quantity of flour was then gently obtained, and the insects were counted. Insects stayed out of the flour sets were not considered. The experiment was repeated three times. All procedures were repeated for *T. castaneum* beetles <sup>[16]</sup>.

# b) Double-Choice Test

The same general procedure that was used for the multiplechoice experiment was used with double-choice bioassay <sup>[16]</sup>. The flour treated sets were arranged parallel to each other in a Petri dish (14-cm diameter) with tight-fitting lids. Two kinds of treatments were always compared in each Petri dish. For each Petri dish, one quantity of flour treated with tested oil, and the other quantity, on the opposite side, was untreated served as a control. Twenty adult insects were placed in the center of the Petri dish between the two sets of flour (treated and control). Insects were allowed to make a choice between treated and untreated flour for 24h in the dark in the incubator. Then, insects settled in each half were counted. Those insects which stayed out the two halves were not considered. Experiment was repeated three times for the twoinsect species.

# 2.4.2 Area-Preference Bioassay

The Area-Preference test was adopted from the method described by Laudani *et al.* <sup>[17]</sup>. Testing substrates were prepared from 9-cm diameter filter papers (Whatman No. 1) cut into 2 halves. A quantity of 0.5 ml of the tested oil dissolved in 1 ml acetone was uniformly applied to a half of filter paper. The treated half discs were air-dried to evaporate the solvent completely. Full discs were then remade by attaching one treated have with another untreated half with cellotape. Precautions were taken to keep sufficient distance between the two halves to prevent seepage of the test samples from one half to the other one. Each filter paper was then placed in a 9-cm Petri dish. Ten beetles were released at the center of each filter paper disc and the dish was covered and incubated. For each plant oil, three replicates were used. Counting of beetles present in each half were made after 1h and at hourly intervals up to five hours and then after 24h after application.

The data were calculated to express Percentage repulsion (PR)

by the formula of Talukder and Howse [18]:

PR% = [(N - C)/C] \* 100

(where, N = number of insects present in the control half; C = total number of the insects).

The main repellency from the three replicates was averaged for 1 to 5 h and 24 h examinations. The overall average of these averages was calculated for each tested oil. Percent repellency values were assigned repellency classes according to the scale of Juliana and Su <sup>[19]</sup>: Repellency classes, (repellency rate = class): (<0.1 = 0), (0.1-20 = I), (20.1-40 = II), (40.1-60 = III), (60.1-80 = IV), and (80.1-100 = V).

# **2.5 Latent Effects**

The investigations reported here were conducted to determine the effect of storage periods on the efficacy of the tested plant oils. The present investigation was adopted from Ahmed <sup>[20]</sup>. Large quantities of wheat flour, each of 1400g, treated with high concentration of each oil (5ml oil/ 100g flour) were prepared and kept in glass jars covered with muslin cloth. Treatment of flour with the tested oil was done by mixing for 10 min. each oil was dissolved in 5ml acetone as a solvent before treatment. Treated flour was left spread in air to allow complete evaporation of the solvent. The treated flour was divided into seven lots, each consisted of three replicates and stored for different periods under laboratory conditions. Untreated flour served as control. Control and treated flour was stored for different seven storage periods (15, 30, 60, 90, 120, 150 and 180 days), after which, 20 beetles were introduced into each replicate of the treated flour. The infested flour was incubated for two weeks. The total number of alive beetles after 2 weeks was recorded. The percentage mortality of beetles was calculated.

# 2.6 Data Analysis

Control and checks mortalities were zero and no corrections were necessary. Results were expressed as mean  $\pm$  standard deviation (SD). The statistical significance of differences between means was determined by student "t- Test" for paired observations (treated and control). The level of significance was stated to be highly significant (*P*<0.01), significant (*P*<0.05) or insignificant (*P*>0.05). In all cases, the percentages of change were calculated using the following equation:

Percentage of change = [(test-control)/ control]\*100

# 3. Results

# 3.1 Toxicity of tested oils against *T. confusum* and *T. castaneum*

The susceptibility of *T. confusum* and *T. castaneum* to seven medicinal plant oils (camphor, guava, ginger, turmeric, nigella, star anise and thyme) were tested. Results of the toxicity tests are tabulated in Table 2, 3 and 4 and illustrated graphically in Fig. 2. In all toxicity tests, there was no mortality recorded for all control replicates, thus there is no need for the correction of the recorded mortalities of the treated ones.

For *T. confusum*, statistical analysis of obtained data revealed that at low concentrations, camphor, ginger and turmeric oils showed highly significant (p<0.01) effects on beetles' mortality, but, guava and star anise oils showed insignificant (p>0.05) effects. Whereas, at higher concentrations, camphor, ginger, turmeric and thyme oils showed highly significant (p<0.01) effects while guava, nigella and star anise oils showed significant (p<0.05) effects on the mortality of treated beetles.

Journal of Entomology and Zoology Studies

For *T. castaneum* beetles and with low oil concentrations, guava, ginger, turmeric, nigella and thyme oils showed significant (p < 0.05) effects on beetle' mortalities, whereas, camphor and star anise showed insignificant (p > 0.05) effects. But, with higher concentrations, camphor, guava, ginger and turmeric oils showed highly significant effects and the effects was significant (p < 0.05) with star anise and thyme.

In general, results indicated that the most effective oils against *T. confusum* were turmeric, ginger, star anise, thyme and camphor which induced mortality percentages of 90.0, 70.3, 37.5, 36.4 and 35.0, respectively with the highest

concentration (5ml oil/100g flour). For *T. castaneum*, with the same highest oil concentration used, the most effective oils were ginger, turmeric, thyme, nigella and guava at mortality percentages of 75.8, 63.5, 34.7, 32.8 and 26.6, respectively. The rest of tested oils had lower effects. Results also revealed that the toxicity was dose-dependent; as the oil concentration increased, the mortality percentages also increased (Table 4). Similarly, the toxicities of the tested oils were increased as the exposure period increased. In conclusion, turmeric was the most effective against *T. confusum*, whereas, ginger was the most effective to *T. castaneum*.

 Table 2: Susceptibility of *T. confusum* to the tested medicinal oils after 5-, 10, 15- and 20-days after treatments with concentrations of 0.5, 1.0, 1.5, 2.0 and 5.0 ml oil/ 100g flour, under laboratory conditions.

Treatment	Conc.			Moi	rtality% <sup>(1)</sup>				
I reatment	Conc.	5d	10d	15d	20d	Mean ± SD	<i>p</i> -value	Significance level <sup>(2</sup>	
Control	0	0	0	0	0	0			
Camphor	0.5	10	15.6	18.9	22.2	$16.7\pm5.2$	0.0077	**	
	1	14.4	18.9	24.4	30	$21.9\pm 6.8$	0.0074	**	
	1.5	18.9	24.4	31.1	37.8	$28.1 \pm 8.2$	0.0064	**	
	2	23.3	28.9	33.3	43.3	$32.2 \pm 8.5$	0.0047	**	
	5	25.6	32.2	37.8	44.4	35.0 ±8.0	0.0032	**	
	Mean	18.4	24.0	29.1	35.5	$26.8\pm7.3$	0.0052	**	
Guava	0.5	0	0	2.2	6.7	$2.2 \pm 3.2$	0.2536	ns	
	1	3.3	4.4	5.6	10.0	$5.8 \pm 2.9$	0.0286	*	
	1.5	5.6	6.7	11.1	15.6	$9.8 \pm 4.6$	0.0236	*	
	2	5.6	11.1	15.6	22.2	$13.6 \pm 7.0$	0.0304	*	
	5	10	13.3	21.1	26.7	$17.8 \pm 7.6$	0.0182	*	
	Mean	4.9	7.1	11.1	16.2	$9.8 \pm 4.9$	0.0290	*	
Ginger	0.5	21.1	26.7	33.3	40	$30.3 \pm 8.2$	0.0051	**	
	1	23.3	31.1	40	44.4	$34.7 \pm 9.4$	0.0051	**	
	1.5	39	45.5	60.9	63.3	$52.2 \pm 11.8$	0.0031	**	
	2	48.3	53.3	67.8	75.6	$61.3 \pm 12.6$	0.0023	**	
	5	58.9	65.6	73.3	83.3	$70.3 \pm 10.5$	0.0009	**	
	Mean	38.1	44.4	55.1	61.3	$49.7 \pm 10.4$	0.0024	**	
Turmeric	0.5	26.7	33.3	43.3	53.3	39.2 ± 11.6	0.0067	**	
	1	31.1	41.1	48.9	66.7	$47.0 \pm 15.0$	0.0083	**	
	1.5	41.1	54.4	63.3	73.3	$58.0 \pm 13.7$	0.0034	**	
	2	54.4	63.3	72.2	78.9	$67.2 \pm 10.7$	0.0011	**	
	5	72.2	87.8	100	100	90.0 ± 13.2	0.0009	**	
	Mean	45.1	56.0	65.5	74.4	$60.3 \pm 12.6$	0.0024	**	
Nigella	0.5	3.3	6.7	11.1	14.4	$8.9 \pm 4.9$	0.0357	*	
U U	1	7.8	12.2	16.7	20	14.2 ±5.3	0.0129	*	
	1.5	6.7	12.2	15.6	21.1	$13.9 \pm 6.0$	0.0193	*	
	2	11.1	16.7	21.1	26.7	$18.9 \pm 6.6$	0.0106	*	
	5	13.3	21.1	25.6	31.3	$22.8 \pm 7.6$	0.0092	**	
	Mean	8.4	13.8	18.0	22.7	$15.7 \pm 6.1$	0.0140	*	
Star anise	0.5	1.11	15.6	20	26.7	$15.9 \pm 10.8$	0.0612	ns	
	1	14.4	16.7	23.3	31.1	21.4 ± 7.5	0.0107	*	
	1.5	15.6	21.1	27.8	35.6	25.0 ± 8.6	0.0102	*	
	2	21.1	26.7	33.3	40	30.3 ± 8.2	0.0051	**	
	5	25.6	32.2	40	52.2	37.5 ± 11.4	0.0072	**	
	Mean	15.6	22.5	28.9	37.1	26.0 ± 9.2	0.0109	*	
Thyme	0.5	8.9	13.3	16.7	22.2	15.3 ± 5.6	0.0122	*	
<b>,</b>	1	11.1	17.8	22.2	30	$20.3 \pm 7.9$	0.0145	*	
	1.5	14.4	21.1	30	35.6	$25.3 \pm 9.4$	0.0126	*	
	2	21.1	28.9	34.3	43.3	31.9 ± 9.3	0.0064	**	
	5	26.7	32.2	38.9	47.8	$36.4 \pm 9.1$	0.0041	**	
	Mean	16.4	22.7	28.4	35.8	$25.8 \pm 8.2$	0.0082	**	

<sup>(1)</sup>Average mortality of three replicates for each treatment, 20 beetles per replicate.

<sup>(2)</sup> (Significance level: ns, insignificant (P>0.05); \*, significant (P<0.05); \*\*, highly significant (P<0.01).

#### Journal of Entomology and Zoology Studies

Freatment	Conc.			Morta	t-test			
reatment	Conc.	5d	10d	15d	20d	Mean ± SD	<i>P</i> -value	Significance level <sup>(2)</sup>
Control		0	0	0	0	0		
Camphor	0.5	0	0	2.2	4.4	$1.7 \pm 2.1$	0.2152	ns
	1	0	2.2	3.3	7.8	$3.3 \pm 3.3$	0.1360	ns
	1.5	2.2	6.7	8.9	12.2	$7.5 \pm 4.2$	0.0374	*
	2	5.6	10	11.1	16.7	$10.9\pm4.6$	0.0177	*
	5	11.1	15.6	17.8	21.1	$16.4 \pm 4.2$	0.0044	**
	Mean	3.8	6.9	8.7	12.4	$7.9 \pm 3.6$	0.0	**
Guava	0.5	5.5	10	14.4	18.9	$12.2\pm5.8$	0.0241	*
	1	8.9	12.2	16.7	20.0	$14.5\pm4.9$	0.0097	**
	1.5	12.2	18.9	22.2	25.6	$19.7\pm5.7$	0.0062	**
	2	14.4	21.1	23.3	28.9	$21.9\pm6.0$	0.0053	**
	5	18.9	23.3	30	34.3	$26.6\pm6.9$	0.0044	**
	Mean	12.0	17.1	21.3	25.5	$19.0\pm5.8$	0.0	**
Ginger	0.5	16.7	21.1	26.7	40	$26.1 \pm 10.1$	0.0141	*
	1	32.2	40	46.9	61.1	$45.1 \pm 12.3$	0.0052	**
	1.5	42.2	51	56.7	65.6	$53.9\pm9.8$	0.0016	**
	2	55.6	60	66.7	78.9	$65.3\pm10.2$	0.0010	**
	5	65.6	70	76.6	90.9	$75.8 \pm 11.1$	0.0008	**
	Mean	42.5	48.4	54.7	67.3	$53.2\pm10.6$	0.0	**
Turmeric	0.5	13.3	21.1	26.7	34.4	$23.9\pm8.9$	0.0127	*
	1	25.6	31.1	37.8	44.4	$34.7\pm8.2$	0.0034	**
	1.5	28.9	34.4	44.4	54.4	$40.5 \pm 11.3$	0.0055	**
	2	33.3	41.1	47.8	56.7	$44.7\pm9.9$	0.0029	**
	5	50.3	59.1	67.8	76.7	$63.5 \pm 11.4$	0.0015	**
	Mean	30.3	37.4	44.9	53.3	$41.5\pm9.9$	0.0036	**
Nigella	0.5	7.8	12.2	14.4	21.1	$13.9 \pm 5.5$	0.0153	*
	1	11.1	16.7	18.9	27.8	$18.6\pm6.9$	0.0127	*
	1.5	13.3	21.1	27.8	32.2	$23.6\pm8.2$	0.0106	*
	2	17.8	24.4	31.1	36.7	$27.5\pm8.2$	0.0067	**
	5	22.2	26.7	36.7	45.6	$32.8\pm10.5$	0.0082	**
	Mean	14.4	20.2	25.8	32.7	$23.3\pm7.8$	0.0094	**
Star anise	0.5	1.1	4.4	6.7	10	$5.6 \pm 3.8$	0.0596	ns
	1	4.4	7.8	10	15.6	$9.5 \pm 4.7$	0.0277	*
	1.5	5.6	10	14.4	17.8	$12.0\pm5.3$	0.0204	*
	2	7.8	11.1	17.8	23.3	$15.0\pm6.9$	0.0227	*
	5	11.1	15.6	21.1	26.7	$18.6\pm6.8$	0.0118	*
	Mean	6.0	9.8	14.0	18.7	$12.1\pm5.5$	0.0213	*
Thyme	0.5	10	13.3	18.9	23.3	$16.4\pm5.9$	0.0115	*
	1	12.2	16.7	21.1	25.6	$18.9\pm5.8$	0.0072	**
	1.5	16.7	20	23.3	40	$25.0\pm10.4$	0.0169	*
	2	17.8	24.4	30	43.3	$28.9 \pm 10.8$	0.0129	*
	5	22.2	28.9	37.8	50	$34.7 \pm 12.0$	0.0103	*
	Mean	15.8	20.7	26.2	36.4	$24.8\pm8.9$	0.0113	*

Table 3: Susceptibility of T. castaneum to the tested medicinal oils after 5-, 10, 15- and 20-days after treatments with concentrations of 0.5, 1.0, 1.5, 2.0 and 5.0 ml oil/ 100g flour, under laboratory conditions

<sup>(1)</sup> Average mortality of three replicates for each treatment, 20 beetles per replicate. <sup>(2)</sup> (Significance level: ns, insignificant (P>0.05); \*, significant (P<0.05); \*\*, highly significant (P<0.01).

Table 4: Toxicities of the tested medicinal oils against T. confusum and T. castaneum at different concentrations and exposure time.

<b>T</b> 4 4	Morta	lity %		
Treatment	T. castaneum	T. confusum		
Control	0.0	0		
Camphor	8.0	26.8		
Guava	19.0	9.8		
Ginger	53.3	49.7		
Turmeric	41.5	60.3		
Nigella	23.3	15.2		
Star anise	12.1	26.5		
Thyme	24.8	25.8		
Concentration				
0.5	14.2	18.7		
1	20.6	23.6		
1.5	26.0	30.3		
2	30.6	36.9		
5	38.4	43.9		
Exposure time				
5 days	17.8	21.3		
10 days	22.9	27.2		
15 days	28.0	33.5		
20 days	35.2	40.4		

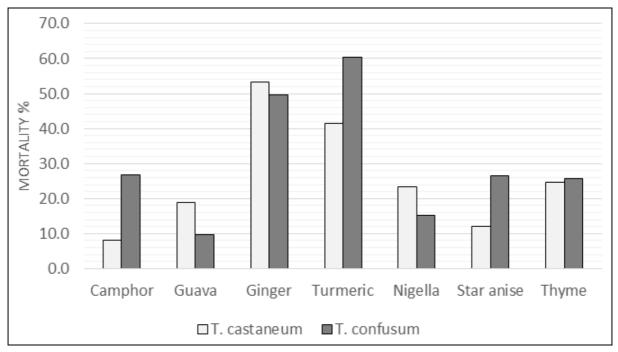


Fig 2: Toxicities of the tested medicinal oils against T. confusum and T. castaneum at laboratory conditions.

# 3.2 Repellency bioassay

The repellent effect of the above mentioned botanical oils against *T. confusum* and *T. castaneum* was also studied with two different repellency bioassays.

The food-preference of the two tested beetles were assayed toward the seven plant oils via two different tests.

# a) Multiple-choice tests

Results of multiple-choice tests of *T. confusum* and *T. castaneum* are tabulated in Table 5.

#### 3.2.1 Food-preference bioassay

 Table 5: Repellency effect of the tested oils on food preference of *T. confusum* and *T. castaneum* as evaluated by using the Multiple-choice method, at laboratory conditions.

Tested insect	Treatment <sup>(1)</sup>	Beet	tles found i	n sections %	%Change	t-Test		
Testeu Insect	I reatment <sup></sup>	Min.	Max.	Mean ± SD	%Change	<i>p</i> -value	Significant level (2)	
ı	Control	33.3	40	$36.7 \pm 2.8$				
	Camphor	0	5.3	$2.7 \pm 2.4$	-92.8	0.0007	**	
шт	Guava	24	33.3	$27.9 \pm 4.2$	-23.7	0.0584	n.s.	
fus	Ginger	0	1.3	$0.3 \pm 0.7$	-99.1	0	**	
confusum	Turmeric	0	0	0	-100	0.0001	**	
Т. с	Nigella	6.7	13.3	$9.3 \pm 2.8$	-74.6	0.0015	*	
	Star anise	0	7.1	$3.8 \pm 3.1$	-89.7	0	**	
	Thyme	14.7	24	$19.0 \pm 3.9$	-48.2	0.0031	*	
	Control	24	33.3	$29.0\pm3.9$				
1	Camphor	9.1	16	$11.6 \pm 3.2$	-60.0	0.0032	*	
uma	Guava	17.3	22.7	$19.3 \pm 2.6$	-33.4	0.0507	n.s.	
ane	Ginger	0	0	0	-100	0.0007	**	
T. castaneum	Turmeric	0	2.6	$0.9 \pm 1.2$	-96.6	0.0010	**	
	Nigella	6.7	18.7	$12.7\pm4.9$	-56.3	0.0015	*	
	Star anise	0	8	$4.3 \pm 3.7$	-85.1	0.0009	**	
	Thyme	10.6	26.7	$17.7\pm6.8$	-39.1	0.1277	n.s.	

<sup>(1)</sup> Three replicates for each treatment, 100 beetles per replicate.

<sup>(2)</sup> Significance level: ns, insignificant (*P*>0.05); \*, significant (*P*<0.05); \*\*, highly significant (*P*<0.01).

In case of *T. confusum*, the obtained data summarized that the mean percentage of beetles' number found in the control sections was 36.7%. Results showed that all the tested oils produced a reduction in the mean number of beetles found in treated sections as compared with the control. Statistical analysis revealed that the reduction in treated beetles was highly significant (p<0.01) with camphor, ginger and star anise, and significant (p<0.05) reduction in case of turmeric, nigella and thyme oils, whereas, there were insignificant (p>0.05) reduction with guava oil application.

For *T. castaneum*, results revealed that ginger and nigella had a highly significant (p<0.01) effect on reduction of beetles in

treated sections as compared with the control. While, the reduction was significant (p<0.05) with camphor, turmeric and star anise, but there were insignificant (p>0.05) reduction in number with guava and thyme oils.

In conclusion, For *T. confusum*, turmeric was the most effective oil in prevention of beetles' presence in the treated sections (100% prevention), followed by ginger, camphor and star anise with 99.1, 92.8 and 89.7% prevention, respectively. For *T. castaneum*, the best oil for prevention of beetle's presence in the treated area was ginger oil (100% prevention) followed by turmeric and star anise with 96.6 and 85.1% prevention, respectively, as compared with the controls.

#### b) Two-choice tests

Tested insects	Treatment <sup>(1)</sup>		eetles n ± SD)	t-test	
		Control	Treated	<i>p</i> -value	Significance level <sup>(2)</sup>
	Camphor	86.7 ± 10.4	$13.3 \pm 10.4$	0.0258	*
2	Guava	$35.0\pm10.0$	$65.0\pm10.0$	0.1217	ns
uns	Ginger	95.0 ± 8.7	$5.0 \pm 8.7$	0.0121	*
T. confusum	Turmeric	100.0	0	0	**
	Nigella	55.0 ± 5.0	$45.0 \pm 5.0$	0.2254	ns
	Star anise	85.0 ± 13.2	$15.0\pm13.2$	0.0445	*
	Thyme	33.3 ± 7.6	$66.7\pm7.6$	0.0634	ns
	Camphor	$63.3 \pm 10.4$	$36.7 \pm 10.4$	0.1567	*
и	Guava	53.3 ± 12.6	$12.6\pm12.6$	0.9614	ns
mət	Ginger	100.0	0	0	**
T. castaneum	Turmeric	91.7 ± 7.6	$8.3\pm7.6$	0.0110	**
	Nigella	48.3 ± 7.6	51.7 ± 7.6	0.7418	ns
	Star anise	$90.0\pm10.0$	10.0 ±	0.0202	*
	Thyme	$56.7 \pm 18.9$	43.3 ±	0.6039	ns

 Table 6: Repellency effect of the tested oils on food preference of *T. confusum* and *T. castaneum* as evaluated by using the Two-choice method, at laboratory conditions.

<sup>(1)</sup> Three replicates for each treatment, 20 beetles per replicate.

<sup>(2)</sup> Significance level: ns, insignificant (P>0.05); \*, significant (P<0.05); \*\*, highly significant (P<0.01).

The obtained data in Table 6 revealed that turmeric was the most effective oil which produced complete repellency (100%) to *T. confusum* in the treated sections, as compared with the control ones. Ginger, camphor and star anise showed significant repellency toward *T. confusum* with repellency of 95.0, 86.7 and 85.0%, respectively. While, guava and nigella oils showed insignificant repellency toward the same beetle. For *T. castaneum*, ginger oil produced complete repellency (100%), followed by turmeric oil with 91.7% repellency. Star anise and camphor showed significant (p<0.05) repellency, whereas guava and nigella oils recorded in significant effect

In conclusion, Turmeric was the most effective repellent

against *T. confusum*, while, ginger oil was the most effective for *T. castaneum* repellency.

#### 3.2.2 Area-preference bioassay

The obtained results showed that in case of *T. confusum* beetle, the most effective repellent was turmeric oil, generating repellency class V (96.67%), followed by ginger and camphor. The least effective oil in repellent activity was thyme oil, with repellency class of I (Table 7). For *T. castaneum*, ginger oil was the most effective repellent (Class V), followed by turmeric and star anise with almost the same rank. Thyme had the second rank with Class IV, followed by camphor, guava and nigella with repellency class III.

 Table 7: Repellency effect of the tested oils on food preference of *T. confusum* and *T. castaneum* as evaluated by using the Area-preference test after 6-time intervals, at laboratory conditions.

Tested insects	Treatment			verage i irs after			Overall average%	Repellency class (2)		
		1h	2h	3h	4h	5h	24h		- •	
	Camphor	86.7	76.7	86.7	83.3	75	80	81.40	V	
2	Guava	35	40	36.7	30	31.7	28.3	33.62	II	
uns	Ginger	91.7	90	96.7	98.3	98.3	100	95.83	V	
nfu	Turmeric	90	95	98.3	96.7	100	100	96.67	V	
T. confusum	Nigella	51.7	58.3	60	56.7	53.3	60	56.67	III	
	Star anise	80	78.3	81.7	80	78.3	80	79.72	IV	
	Thyme	33.3	16.7	13.3	16.7	15	15	18.33	Ι	
	Camphor	58.3	56.7	55	50	61.7	61.7	57.23	III	
ш	Guava	50	50	56.7	60	56.7	48.3	53.62	III	
пөн	Ginger	91.7	88.3	90	96.7	98.3	100	94.17	V	
castaneum	Turmeric	91.7	85	95	93.3	96.7	95	92.78	V	
	Nigella	53.3	51.7	63.3	65	53.3	51.5	56.35	III	
T.	Star anise	75	80	86.7	86.7	88.3	90	84.45	V	
	Thyme	56.7	58.3	60	61.7	71.7	70	63.07	IV	

<sup>(1)</sup> Average of three replicates, 10 beetles per replicate.

<sup>(2)</sup> Repellency class: repellency rate < 0.1 = class 0, 0.1 - 20 =I, 20.1 - 40=II, 40.1 - 60=III, 60.1 - 80=IV, 80.1 - 100=V.

#### 3.3 Latent effect

(p>0.05).

The effect of storage periods on the efficiency of tested oils

against the two beetles' species was evaluated. The results are tabulated in Table 8 and illustrated graphically in Fig. 3 and 4.

Table 8: Latent effect of the tested oils against infestation with T. confusum and T. castaneum at different storage periods.

Tested	Storage		Mortality % ± SD												
insects	period <sup>(1)</sup>	Camphor	Guava	Ginger	Turmeric	Nigella	Star anise	Thyme							
	15-d	34.3** ± 4.0	$22.0^{**} \pm 2.6$	69.5** ± 4.3	99.3** ± 1.2	$26.2^{**} \pm 3.5$	$43.0^{**} \pm 3.0$	35.0** ± 4.4							
ш	30-d	37.7** ± 6.8	$27.3^{**} \pm 5.5$	68.7** ± 3.2	100.0**	19.3** ± 2.1	33.0** ± 2.0	37.** ± 6.1							
confusum	60-d	36.0** ± 3.6	20.7** ±2.5	58.7** ± 1.5	$98.0^{**} \pm 2.6$	$18.0^{**} \pm 1.0$	$26.3* \pm 5.5$	35.0** ± 2.0							
ufu	90-d	31.0** ± 2.0	$17.7^{**} \pm 2.1$	55.0** ± 5.3	$98.0^{**} \pm 2.0$	18.3** ± 2.1	22.7** ± 3.8	34.7** ± 2.5							
-	120-d	28.3** ± 2.1	$16.7* \pm 5.7$	52.3** ± 3.1	97.3** ± 2.5	13.0** ± 2.0	$16.7* \pm 4.7$	$25.3* \pm 4.5$							
T.	150-d	24.7** ± 3.2	$16.3* \pm 5.0$	51.7* ± 12.6	95.7** ± 5.1	$10.3^{**} \pm 1.5$	$10.0^{*} \pm 2.6$	26.0** ± 3.6							
	180-d	$19.0^{**} \pm 1.0$	9.3* ± 2.1	53.3** ± 4.7	$96.** \pm 2.1$	9.3** ± 1.5	$7.3^{ns} \pm 3.2$	20.0** ± 3.0							
	15-d	18.9** ± 1.1	$34.0^{**} \pm 3.6$	77.7** ± 2.1	$68.7^{**} \pm 2.1$	33.3** ± 3.1	$18.0^{**} \pm 3.0$	38.3** ± 1.5							
ш	30-d	19.7** ± 2.5	24.3** ± 3.1	81.0** ± 4.0	$66.7^{**} \pm 3.2$	32.7** ± 1.5	$17.0^{*} \pm 3.6$	32.3** ± 3.1							
castaneum	60-d	13.0** ± 2.0	$13.0^{*} \pm 4.0$	75.7** ± 5.1	71.3** ± 9.6	$24.7* \pm 4.7$	$13.0^{**} \pm 2.0$	25.3** ± 3.8							
star	90-d	$11.0^{*} \pm 2.0$	$11.0^{*} \pm 2.6$	$75.0^{**} \pm 7.2$	$63.7^{**} \pm 4.2$	$24.0* \pm 4.4$	$8.7* \pm 1.5$	$22.3* \pm 4.5$							
cas	120-d	9.3* ± 2.5	$5.3^{*} \pm 2.1$	$68.7^{**} \pm 4.0$	$67.7^{**} \pm 6.1$	$20.3^{**} \pm 3.1$	$6.0^{**} \pm 1.0$	26.3** ± 3.1							
T.	150-d	9.3* ± 2.1	$1.0^{\text{ ns}} \pm 1.0$	58.7** ± 3.2	$65.3^{**} \pm 5.5$	$18.7^{**} \pm 3.1$	$3.7 \text{ ns} \pm 2.1$	$20.0^*\pm4.4$							
	180-d	6.3* ± 1.5	0.0 <sup>ns</sup>	$63.7^{**} \pm 6.0$	$57.3^{**} \pm 2.5$	$12.0^{*} \pm 3.6$	$1.0^{\text{ ns}} \pm 1.0$	$17.7^{**} \pm 1.2$							

<sup>(1)</sup> Three replicates were used for each treatment, 20 beetles per replicate.

<sup>(2)</sup> Significance level: ns, insignificant (*P*>0.05); \*, significant (*P*<0.05); \*\*, highly significant (*P*<0.01) as compared with the control.

Mortality percentages were 0% for all control replicates at different storage periods.

Turmeric oil produced a highly significant effect (p<0.01) in the mortality percentages of treated *T. confusum* beetles after all the experimental storage periods (15, 30, 60, 90, 120, 150 and 180 days after application) with mortality percentages ranging from 99.3% after 15 days to 96% after 180 days after oil application. Whereas, the least effective oil was guava with 22% mortality after 15 days and terminated with 9.3 mortality after 180 days after oil treatment.

In case of *T. castaneum* beetles, ginger was the most effective oil in protecting flour from infestation. The mortality percentage was 77.7% after 15 days till 63.7% mortality after 180 days of oil application. Followed by turmeric oil with almost the same effects in protection. But the least effective oils in flour protection from *T. castaneum* infestation were camphor, guava and star anise oils.

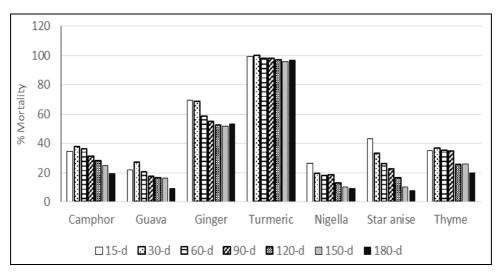


Fig 3: Effect of storage periods of treated flour on the efficiency of the tested oils against infestation with T. confusum, at laboratory conditions.

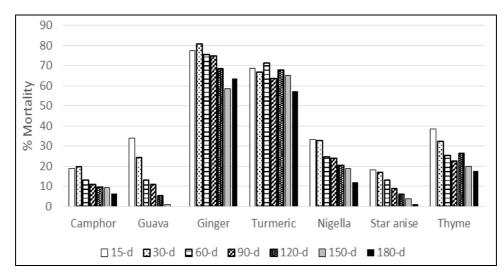


Fig 4: Effect of storage periods of treated flour on the efficiency of the tested oils against infestation with *T. castaneum*, at laboratory conditions. ~ 1344 ~

#### 4. Discussion

Protection of stored grains and grain products from insect infestations is the major problem that concern all nations in the world. *T. confusum* and *T. castaneum* are among economical important pests attacking a lot number of stored products. So, it is important to search for good protective materials for the stored products against such beetles' infestation. In the present study, seven medicinal plant oils were chosen for their promising effects reviewing from the literature. The tested plant oils were reported to have medicinal value and are not toxic to vertebrates <sup>[21]</sup>.

The net results obtained from different toxicity and repellency tests of the medicinal oils against T. confusum beetles concluded that the turmeric oil showed highly significant reduction in number of alive beetles after treatment at different concentrations and exposure times. Complete mortality was achieved with turmeric oil at a concentration of 5ml oil/100g flour after 15 and 20 days after oil application. In repellency tests, turmeric oil exhibited highly significant repellent effect in both multiple- and two-choice in foodpreference bioassays. Moreover, it produced repellency class of V in area-preference bioassay. Similarly, turmeric oil showed highly significant protection against beetles' infestation after different storage periods (from 15 days till 180 days after treatment). Ginger oil came in the second rank in the high efficiency. Whereas, the least effective oils were guava and thyme against T. confusum beetles, as compared with the controls.

For *T. castaneum*, ginger oil was the most effective oil in reducing beetles' numbers in toxicity tests at different concentrations and exposure periods. In repellency tests, ginger oil also showed highly significant repellent effects in both multiple- and two-choice tests and ranked Class V in area-preference tests. Ginger oil came in the second rank in toxicity but have almost the same repellency effects of ginger oil against *T. castaneum* beetles. Besides, ginger oil highly protected flour against *T. castaneum* infestation. On the other hand, the least effective oils were guava and thyme oils.

The present investigation showed pronounced increase in mortality for most tested oils with increasing both oil concentrations and time of exposure. That results are in accordance with those of Abdel-Rahman *et al.* <sup>[16]</sup> and Alagarmalai *et al.* <sup>[22]</sup>.

Results of toxicity tests are in harmony with those of Al Qahtani et al. [23] who reported that ginger was the most potent plant against O. surinamensis. Also, Al-Jabr<sup>[24]</sup> who reported that complete mortality of Oryzaephilus surinamensis was achieved by C. camphora, M. chamomill and, M. viridis, while, P. amygdalus and C winterianus gave complete mortality of T. castaneum after two weeks of application. Also, Khani and Heydarian [1] studied the fumigant and repellent properties of sesquiterpene-rich essential oils from Teucrium polium capitatum against T. castaneum and C. maculatus adults. Authors found that in all cases, considerable differences in mortality of insect to essential oil vapor were observed in different concentrations and exposure times. They concluded that sesquiterpene-rich essential oils could be used as a potential control agent for stored-product insects.

Results of repellency bioassays showed that most of the tested medicinal oils exhibited promising repellents against two *Tribolium* beetles. According to the role stated by Egwunyenga *et al.* <sup>[25]</sup>, at least repellency of class III (40.1-60% repellency) is the standard for promising repellents, in area-preference tests. Repellency results are in accordance

with the findings of Abdel-Rahman <sup>[16]</sup> who found that turmeric produced a repellency of class III against *C. cautella* larvae. Besides, Tooba *et al.* <sup>[26]</sup> stated that *Eucalyptus* sp. showed significant repellency effects against *T. castaneum*. Britto *et al.* <sup>[27]</sup> found that *Zingiber officinale* and *Ocimum sanctum* possess antifeedant properties on the adult of *T. castaneum*.

Present findings also indicate that Tribolium beetles were present in some treatments in two-choice conditions, whereas when given a choice among numerous treatments avoid presence in treated flour in multiple-choice tests, as happened with nigella oil application. However, a close relation between toxicity and repellency is not always the case. Although guava and thyme oils had significant repellent effect (repellency class III and IV, respectively) in area-preference tests against beetles, it had low toxic effects against T. castaneum and had insignificant repellent effect in foodpreference tests. These findings are in harmony with those of Talukder and Howse <sup>[18]</sup> who found that A. polystachya seed extract was highly toxic to C. chinensis but was week repellent for this insect. Also, Wang et al. [28] found that, among six essential oils tested, C. funebris oil had highly repellency effects on L. bostrychophila adults, but its fumigant toxicity was significantly lower than those of other five plant oils; thus, authors suggested that active compounds that acted as repellents and fumigants might be chemically different.

The toxic effect of the tested plant oils on adult beetles may come from inhibiting insect feeding <sup>[29]</sup>, or through destroying the insect mid gut <sup>[30]</sup> reducing the food ingestion by insects, causing reduction in growth and finally death. In addition, plant oil vapors can act indirectly by masking the stimulating action of the desired stored product <sup>[31]</sup>. These observations are in accordance with Regnault-Roger <sup>[32]</sup> who stated that the activities of natural plant materials are manifold, and they induce fumigant and contact toxicity as well as antifeedant or repellent effects.

Grain damage level up to 100% have been found in some grain samples from farm stores after 6-8 months of storage <sup>[33]</sup>. The use of plant oils for storage protection is sustainable; it can be continuously propagated year after year, biodegradable, and do not have any negative impact on the environment. The latent effect tests showed that turmeric oil have highly protective effects against T. confusum infestation in storage, whereas, ginger oil followed by turmeric oil had significant protective effects against *T. castaneum* infestation. The present results indicated that the protection of flour against Tribolium beetles infestation up to 6 months turmeric or ginger oils was mainly due to insect repellency from the treated flour and hence the beetles died by starvation. The observation of the present study showed that the beetles trying to escape away from turmeric- or ginger-treated flour and the repellency tests marked the turmeric and ginger oils as of class V of repellency.

The present results are in harmony with that of Gautam *et al.* <sup>[34]</sup> who reported that clove gave the minimum adult emergence of *C. analis* after a 5-month storage period. However, El-Lakwah *et al.* <sup>[35]</sup> found that clove buds extract resulted in complete inhibition of S. oryzae, *R. dominica* and *T. castaneum* population for 12 months. On the other hand, Sighamony *et al.* <sup>[36]</sup> who found that the clove oil provided protection to wheat against *S. oryzae* and *R. dominica* up to only 60 and 30 days of exposure, respectively, and the potency decreased gradually with increasing storage time.

On the other hand, loss in some oils toxicity when mixed with

flour and stored up to six months may be attributed to the evaporation and gradual degradation of the oil components during storage. The persistence of oils in stored flour could be enhanced by developing suitable formulations combining with natural plant materials.

# 5. Conclusion

From the present results it can be concluded that turmeric and ginger oils were the most promising medicinal oils against T. *confusum* and T. *castaneum* at laboratory conditions. Their contact toxicity and repellency effects make these oils good candidates as stored-grain protectants against such beetles' infestation. Besides, these botanical oils are available in Egypt and potentially could offer a cheap and easy natural control method. The use of formulation based on these plants oils could reduce the use of chemical insecticides with human food supplies. However, additional experiments are required to identify the chemical compounds responsible for toxic effects, also to clarify botanical oils properties and their potential toxicity against different insect species in various environments.

# 6. References

- 1. Khani A, Heydarian M. Fumigant and repellent properties of sesquiterpene-rich essential oil from *Teucrium polium* subsp. *capitatum* (L.). Asian Pacific Journal of Tropical Medicine, 2014, 956-961.
- Walter VE. Stored product pests. In Handbook of Pest Control (Story K, Moreland D. (editors.)). Franza k & Foster Co., Cleveland, OH, 1990, 526-529
- Baldwin R, Fasulo TR. Confused Flour Beetle, *Tribolium confusum* Jacquelin du Val (Insecta: Coleoptera: Tenebrionidae) and Red Flour Beetle, *Tribolium castaneum* (Herbst) (Insecta: Coleoptera: Tenebrionidae). EENY-289 (IN566), Serious of Featured Creatures, Entomology and Nematology Dept., UF/IFAS Extension, 2014. Available on Featured Creatures website at http://entomology.ifas.ufl.edu/creatures.
- 4. Alanko K, Tuomi T, Vanhanen M, Pajari-Backas M, Kanerva L, Havu K *et al.* 2000. Occupational IgE-mediated allergy to Tribolium confusum (confused flour beetle). Allergy. 2000, 55:879-882.
- 5. Bousquet Y. Beetles associated with stored products in Canada. Canadian Government Publishing Centre, Ottawa, 1990, 189-192.
- Ziaee M, Ganji Z. Insecticidal efficacy of silica nanoparticles against *Rhyzopertha dominica* F. and *Tribolium confusum* Jacquelin du Val. J Plant Protec. Res. 2016, 56 (3):250-256.
- Ayvaz A, Sajdic O, Karaborklu S, Ozturk I. Insecticidal activity of the essential oils from different plants against three stored-product insects. Journal of Insect Science. 2010, 10(21):1-13.
- 8. Isman MB. Botanical insecticides, deterrents, and repellents in modern agriculture and an increasingly regulated world. Annu Rev Entomol. 2006, 51:45-66.
- 9. Prakash A, Rao J Botanical Pesticides in Agriculture. Boca Raton, Lewis Publishers, FI, USA. 1997, 746.
- El-Sabaay TNM. The Effectiveness of certain vegetable oils as wheat grain protectants against the granary weevil *Sitophilus granaries* (L.) and the lesser grain borer *Rhyzopertha dominica* (F). MSc Thesis, Department of Economic Entomology and Pesticides, Faculty of Agriculture, Cairo University, Egypt, 1998, 109.
- 11. Tripathi AK, Prajapati V, Verma N, Bahl JR, Bansal RP,

Khanuja SP, Kumar S. Bioactivities of the leaf essential oil of *Curcuma longa* (Var.Ch-66) on three species of stored-product beetles (Coleoptera). Journal of Economic Entomology. 2002, 95(1):183-189.

- 12. Demissie G, Teshome A, Abakemal D, Tadesse A. Cooking oils and "Triplex" in the control of *Sitophilus zeamais* Motschulsky (Coleoptera:Curculionidae) in farm-stored maize. Journal of Stored Product Research. 2008, 44:173-178.
- 13. Nerio LS, Olivero-Verbal J, Stashenko E. Repellent activity of essential oils: A review". Bioresource Technology. 2010, 1001:372-378.
- 14. Waliwitiya R, Isman MB, Vernon RS, Riseman A. Insecticidal Activity of Selected Monoterpenoids and Rosemary Oil to *Agriotes obscurus* (Coleoptera: Elateridae). J Econ. Entomol. 2005, 98(5):1560-1565.
- 15. Bakkali F, Averbeck S, Averbeck D, Idaomar M. Biological effects of essential oils- A review. Food Chem. Toxicol. 2008, 46:446-475.
- 16. Abdel-Rahman HA, Hassanein AHM, Elkattan NAI, Ismail EH. Evaluation of twenty botanical extracts and products as sources of repellents, toxicants and protectants for stored grains against the Almond Moth, *Cadra cautella*. Functional Plant Science and Technology. 2011; 5:36-44.
- 17. Laudani H, Davis DH, Swank GR. A laboratory method of evaluating the repellency of treated paper to stored-product insects. Technical association of the Pulp and Paper Industry. 1955, 38:336-341.
- Talkuder FA, Howse PE. Deterrent and insecticidal effects of extracts of pithraj, *Aphanamixis polystachya* (Meliaceae) against *Tribolium castaneum* in storage". Journal of Chemical Ecology. 1993, 19:2463-2471.
- 19. Juliana G, Su HCF. Laboratory studies on several plant materials as insect repellents for protection of cereal grains. Journal of Economic Entomology. 1983, 76:154-157.
- 20. Ahmed SDS. Lupine seed (*Lupinus termis*) extracts as grain protectants against the rice weevil (*Sitophilus oryzae* L.) and the lesser borer (*Rhyzopertha dominica* F.). Egypt. J Agric. Res. 2001, 79(1):50-56.
- Golob P, Moss C, Dales M, Fidgen A, Evans J, Gudrups I. The use of spices and medicinalis as bioactive protectants for grains. FAO Agricultural Services Bull. Rome, Italy, 1999, 137. http://fao.org/docrep/x2230e/x2230e00.htm
- Alagarmala J, Chennaiyan V, Chinnamani T. Evaluation of Five Essential Plant Oils as a Source of Repellent and Larvicidal Activities Against Larvae of *Tribolium castaneum* (Herbst) (Coleoptera: Tenebrionidae). Journal of Entomology. 2016, 13(3):98-103.
- 23. Al Qahtani AM, Al Dahfar ZM, Rady MH. Insecticidal and biochemical effect of some dried plants against *Oryzaephilus surinamensis* (Coleoptera-Silvanidae). The Journal of Basic & Applied Zoology. 2012, 65(1):88-93.
- 24. Al-Jabr AM. Toxicity and Repellency of Seven Plant Essential Oils to *Oryzaephilus surinamensis* (Coleoptera: Silvanidae) and *Tribolium castaneum* (Coleoptera: Tenebrionidae). Scientific Journal of King Faisal University (Basic and Applied Sciences). 2006, 7(1):49-60.
- 25. Egwunyenga OA, Alo EB, Nmorsi OPG. Laboratory evaluation of the repellency of *Dennettia tripetala* Baker (Anonaceae) to *Dermestes maculatus* (F.) (Coleoptera: Dermestidae). J Stored Prod. Res. 1998, 34(2-3):195-199.

Journal of Entomology and Zoology Studies

- 26. Tooba H, Usmani NF, Tahir A. Screening of plant leaves as grain protectants against *Tribolium castaneum* during storage. Pakistan J Botany. 2005, 37(1):149-153.
- 27. Britto AJ, Arockiasamy S, Pravin AS. Antifeedant effect of some medicinal plants on *Tribolium castaneum* (Herbst) adult. J Econ. & Taxon. Botany. 2005, 29(3):655–660.
- Wang J, Tsai JH, Ding W, Zhao Z, Li L. Toxic effects of six plant oils alone and in combination with controlled atmosphere on *Liposcelis bostrychophila* (Psocoptera: Liposcelididae). J Econ. Entomol. 2001, 94(5):129-130.
- 29. Rodriguez HC, Vedramin JD. Use of nutritional indexes to measure the insecticide effect of extracts of Melia azedarach on *Spodoptera frugiperda*. Manejo Integrado de Plagas. 1998, 48:11-18.
- 30. Zapata N, Budia F, Vinuela E, Medina P. Insecticidal effects of various concentrations of selected extractions of *Cestrum parqui* on adult and immature *Ceratitis capitata*. J Econ. Entomol. 2006, 99(2):359-365.
- Papachristos DP, Stamopoulos DC. Repellent, toxic and reproduction inhibitory effects of essential oil vapours on *Acanthoscelides obtectus* (Say) (Coleoptera: Bruchidae). J Stored Prod. Res. 2002, 38:117-128.
- 32. Regnault-Roger C. The potential of botanical essential oils for insect pest control. Integrated Pest Manag. Rev. 1997; 2:25-34.
- 33. Abraham T. The biology, significance and control of the maize weevil, *Sitophilus zeamais* Motsch., on stored maize. M.Sc. Thesis, Alemaya Univ. of Agric., Alemaya, Ethiopia, 1991.
- 34. Gautam P, Vaidya DN, Mehta PK. Evaluation of some edible plant products against the pulse beetle, *Callosobruchus analis* (Fabr.) infesting green gram. Pest Manag. & Econ. Zoology. 2000, 8(2):145-150.
- 35. El-Lakwah FA, Khattab MM, Halawa ZA, Abdel-Rahman TA. Impact of acetone extracts of certain plants on three insect species populations infesting maize grains and loss weight. Ann. Agric. Sci., Moshtohor, Egypt. 2004; 42(3):1383–1393.
- 36. Sighamony S, Anees I, Chandrakale T, Osmani Z. Efficacy of certain indigenous plant products as grain protectants against *Sitophilus oryzae* (L.) and *Rhyzopertha dominica* (F.). J Stored Prod. Res. 1986; 22(1): 21-23.